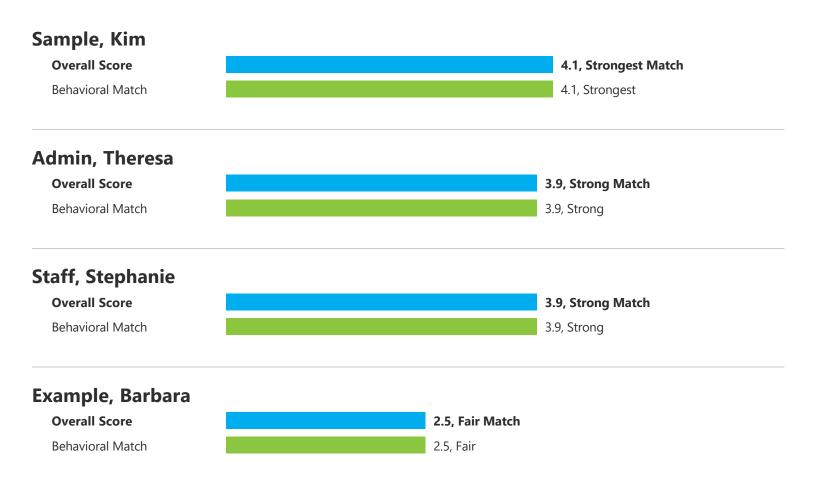


Compare Report

View assessment results for the selected individuals below. Compare results side-by-side to understand this group's relative strengths and weaknesses.



For more information:

Select, Assess & Train Tel: 919-787-8395

Email: info@selectassesstrain.com



Key Insights

View assessment results for the selected individuals below. Compare results side-by-side to understand this group's relative strengths and weaknesses.



BEHAVIORAL MATCH

Relevance 100.00 %

A measure of the critical behavioral traits that lead to success in this role





Admin, Theresa



Staff, Stephanie





Relating

Accommodation

The Definition

The extent to which individuals place more emphasis on accommodating the needs of others as opposed to prioritizing their personal needs.



Social Restraint

The Definition

The extent to which individuals are highly self-controlled when engaging with others as opposed to being less restrained and carefree.







Expressive





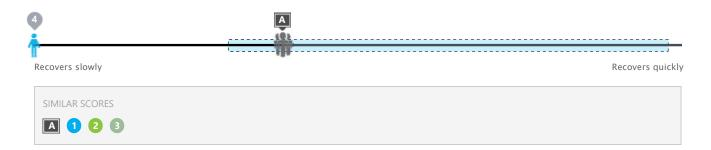


Working

Frustration Tolerance

The Definition

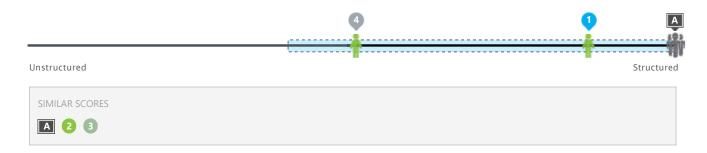
The extent to which individuals have a resilient and positive outlook under most work circumstances as opposed to being concerned about what could go wrong.



Process-Focused

The Definition

The extent to which individuals prefer to be organized and structured in the way they work, rather than taking a less methodical approach.



Work Ethic

The Definition

The extent to which individuals have a positive attitude towards work and organizations as opposed to a negative one.



Work Intensity

The Definition

The extent to which individuals work hard to accomplish many things quickly as opposed to working methodically or at a less hurried pace.

